

23-24 Parent School Climate Survey


Survey Results

Bowie Elementary

Lamar Consolidated ISD February 12 - March 4, 2024







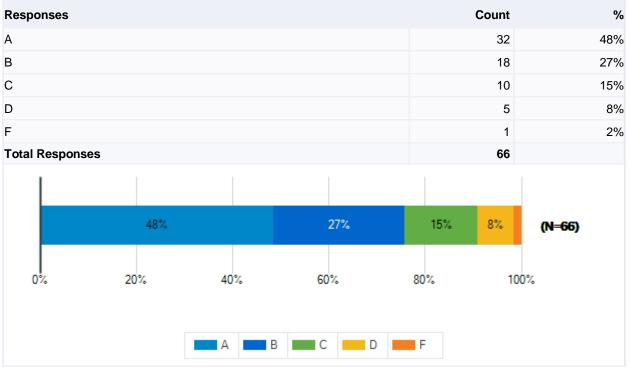
Please select your student's school. If you have students attending more than one school in the District, please click on the link at the end of the survey to retake the survey for another school.

Responses	Count	%
Adolphus Elementary	0	0%
Alternative Learning Center	0	0%
Arredondo Elementary	0	0%
Austin Elementary	0	0%
Beasley Elementary	0	0%
Bentley Elementary	0	0%
Bowie Elementary	66	100%
Briscoe Junior High	0	0%
Campbell Elementary	0	0%
Carter Elementary	0	0%
Culver Elementary	0	0%
Dickinson Elementary	0	0%
Foster High School	0	0%
Frost Elementary	0	0%
Fulshear High School	0	0%
George Junior High	0	0%
George Ranch High School	0	0%
Gray Elementary	0	0%
Hubenak Elementary	0	0%
Huggins Elementary	0	0%
Hutchison Elementary	0	0%
Jackson Elementary	0	0%
Lamar Consolidated High School	0	0%
Lamar Junior High	0	0%
Leaman Junior High	0	0%
Lindsey Elementary	0	0%
Long Elementary	0	0%
McNeill Elementary	0	0%
Morgan Elementary	0	0%
Meyer Elementary	0	0%
Navarro Middle School	0	0%
Phelan Elementary	0	0%
Pink Elementary	0	0%
Randle High School	0	0%
Ray Elementary	0	0%
Reading Junior High	0	0%
Roberts Middle School	0	0%
Ryon Middle School	0	0%
Seguin ECC	0	0%
©2024 K12 Insiaht. LLC.		2

©2024 K12 Insight, LLC.

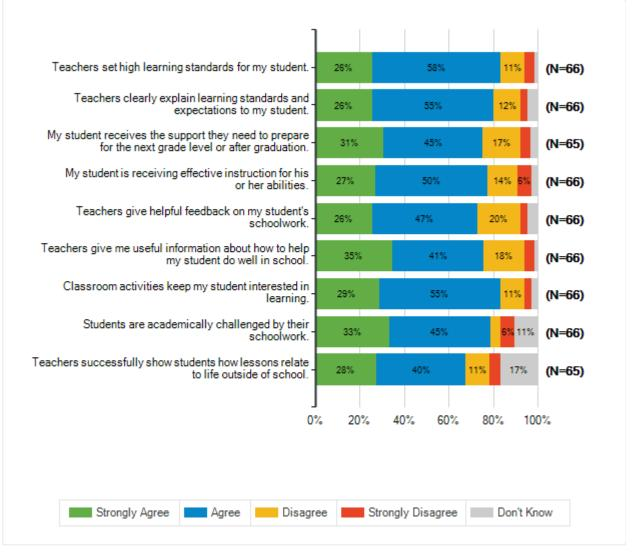
Smith Elementary	0	0%
Tamarron Elementary	0	0%
Terry High School	0	0%
Thomas Elementary	0	0%
Travis Elementary	0	0%
Velasquez Elementary	0	0%
Wertheimer Middle School	0	0%
Wessendorff Middle School	0	0%
Williams Elementary	0	0%
Wright Junior High	0	0%
1621 Place	0	0%
Total Responses	66	

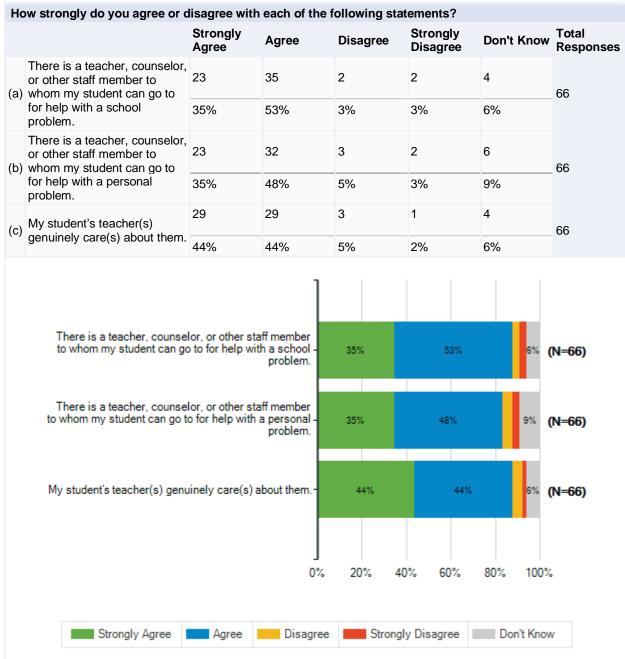
Students receive grades of A, B, C, D or F to report the quality of their work. What grade would you give the overall quality of the education at your student's school? On this scale, A represents outstanding, C is average and F is failing.



Below are statements about the quality of education your student receives at this school. As you respond, please think about your experiences this school year.

Ho	How strongly do you agree or disagree with each of the following statements?							
		Strongly Agree	Agree	Disagree	Strongly Disagree	Don't Know	Total Responses	
(a)	Teachers set high learning standards for my student.	17	38	7	3	1	66	
	Standards for my student.	26%	58%	11%	5%	2%		
(b)	Teachers clearly explain learning standards and	17	36	8	2	3	66	
	expectations to my student.	26%	55%	12%	3%	5%		
(c)	My student receives the support they need to prepare	20	29	11	3	2	65	
. ,	for the next grade level or after graduation.	31%	45%	17%	5%	3%		
(d)	My student is receiving effective instruction for his or	18	33	9	4	2	66	
	her abilities.	27%	50%	14%	6%	3%		
(e)	Teachers give helpful feedback on my student's	17	31	13	2	3	66	
	schoolwork.	26%	47%	20%	3%	5%		
(f)	Teachers give me useful information about how to help	23	27	12	3	1	66	
	my student do well in school.	35%	41%	18%	5%	2%		
(g)	Classroom activities keep my student interested in learning.	19	36	7	2	2	66	
	student interested in leanning.	29%	55%	11%	3%	3%		
(h)	Students are academically challenged by their	22	30	3	4	7	66	
	schoolwork.	33%	45%	5%	6%	11%		
(i)	Teachers successfully show students how lessons relate	18	26	7	3	11	65	
	to life outside of school.	28%	40%	11%	5%	17%		





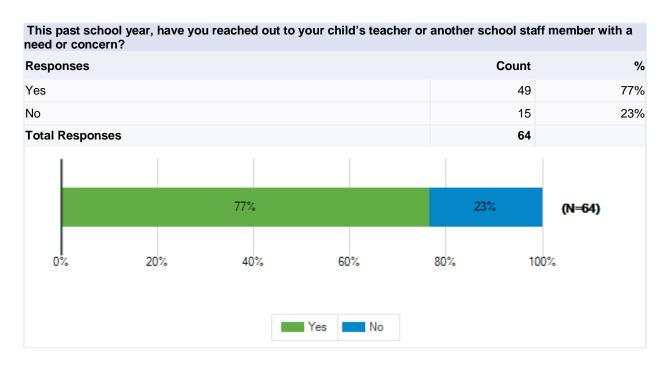
Below are statements about the support students receive at school. As you respond, please think about your experiences this school year.

/01			th each of the	e followina sta	atements?		
Hc	w strongly do you agree or d	ilsagree wit		J			
		Strongly Agree	Agree	Disagree	Strongly Disagree	Don't Know	Total Response
a)	My student receives support that addresses his or her	18	40	4	3	1	66
-	individual needs.	27%	61%	6%	5%	2%	
b)	My student's teacher(s) is/are available when needed.	18	36	6	1	5	66
	avaliable when heeded.	27%	55%	9%	2%	8%	
c)	My student is able to complete all of his/her	19	34	10	1	2	66
- /	assignments in a timely manner.	29%	52%	15%	2%	3%	
	My student receives support		es his or her idual needs. [–]	27%	61%	<mark>6%</mark> (N=66)
	My student receives support My student's teacher(s) is/ar	indiv	idual needs. ⁻	27%	61%		N=66) N=66)
		indiv	idual needs. ⁻				-
	My student's teacher(s) is/an My student is able	indiv e available w	idual needs. ⁻ 'hen needed all of his/her			9% 8% (-
	My student's teacher(s) is/an My student is able	indiv e available w to complete	idual needs. ⁻ 'hen needed all of his/her	27%	55%	9% 8% (N=66)
	My student's teacher(s) is/an My student is able	indiv e available w to complete	idual needs /hen needed all of his/her nely manner	27%	55%	9% 8% (15% (N=66) N=66)
	My student's teacher(s) is/an My student is able	indiv e available w to complete	idual needs. ⁻ 'hen needed all of his/her	27%	55%	9% 8% (N=66) N=66)

Below are statements about the support students receive at school. As you respond, please think about your experiences this school year.

How strongly do you agree or disagree with each of the following statements? Strongly Strongly Total Don't Know Agree Disagree Agree Disagree Responses 0 20 32 11 3 Teachers keep me informed (a) of my child's academic 66 progress. 30% 48% 17% 5% 0% 5 3 0 34 Teachers keep me informed if 24 (b) there are any behavioral 66 concerns with my child. 36% 52% 8% 5% 0% 37 6 4 0 19 Teachers maintain open two-66 (c) way communication with me. 29% 56% 9% 6% 0% 16 32 12 4 1 Families regularly receive (d) information and materials to 65 help their children at home. 25% 49% 18% 6% 2% Families can easily contact 19 37 4 4 2 teachers and/or school staff (e) members for information and 66 questions about their 29% 56% 6% 6% 3% children. Teachers keep me informed of my child's academic 30% 48% 17% (N=66) progress. Teachers keep me informed if there are any behavioral 36% 52% (N=66) concerns with my child. Teachers maintain open two-way communication with me. -29% 56% (N=66) Families regularly receive information and materials 25% 49% 18% (N=65) to help their children at home. Families can easily contact teachers and/or school staff members for information and questions about -29% 56% (N=66) their children. 0% 20% 40% 60% 80% 100% Strongly Agree Agree Disagree Strongly Disagree Don't Know

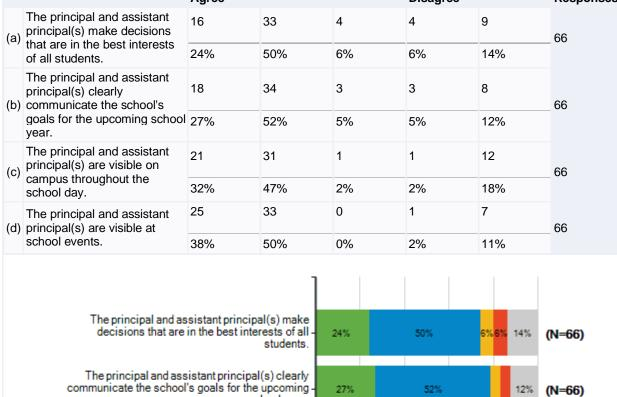
Below are statements about interactions with teachers/school staff at your child's school. As you respond, please think about your experiences this school year.

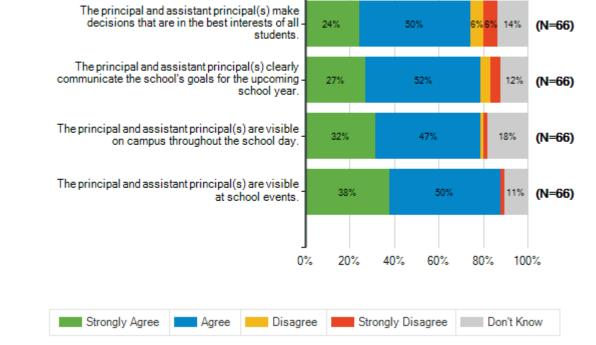


	ow strongly do you agree or	alougiee int		ng statements	51		
		Strongly Agree	Agree	Disagree	Strongly Disagree	Don't Know	Total Response
(a)	he or she was available to talk to you.	20	25	3	1	0	49
()	talk to you.	41%	51%	6%	2%	0%	-
b)	he or she was courteous and listened to your	25	20	3	1	0	49
	concerns.	51%	41%	6%	2%	0%	
(c)	he or she responded to your concerns in a	25	21	1	2	0	49
	professional manner.	51%	43%	2%	4%	0%	
(d)	he or she resolved your concerns.	21	22	4	2	0	.49
	concerns.	43%	45%	8%	4%	0%	
	he or she was court	eous and list	ened to your				
	he or she was court	eous and liste	ened to your	51%	4	1% 6% (N=49)
	he or she respon		oncerns in a mal manner.	51%	4	13% (N=49)
		e resolved yo	ur concerns	43%	45%	8% (N=49)
	he or sh						
	he or sh						
	he or sh		0%	. 20% 4	40% 60%	80% 100%	
	he or sh		0%	. 20% 4	40% 60%	80% 100%	

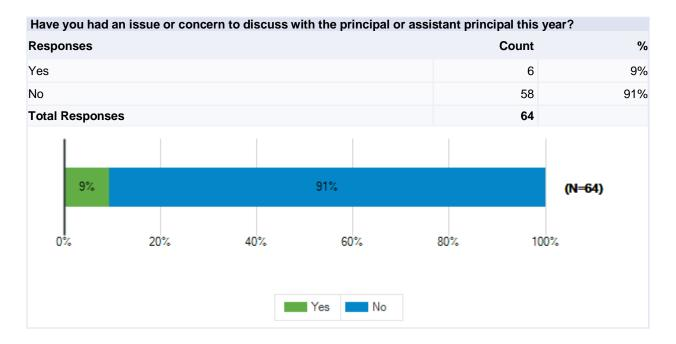
Below are statements related to the principal and assistant principals. As you respond, please think about

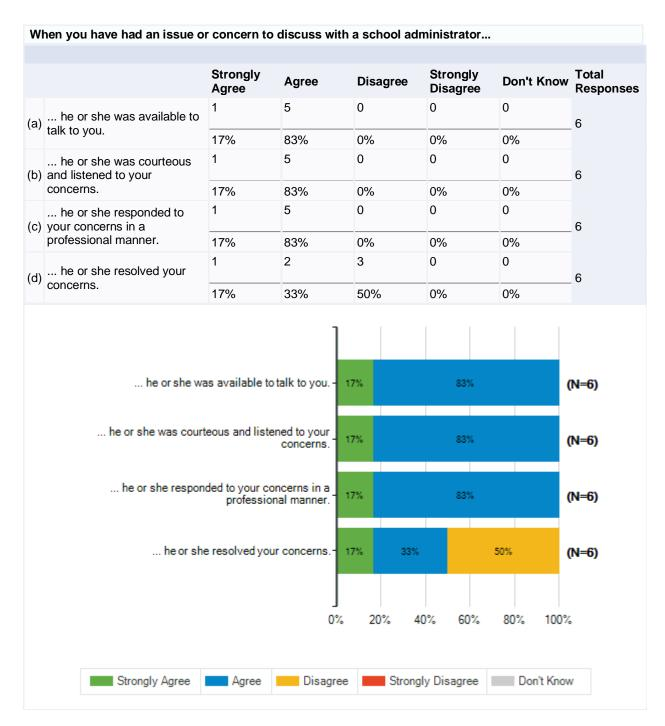
How strongly do you agree or disagree with each of the following statements? Strongly Strongly Total Don't Know Agree Disagree Agree Disagree Responses The principal and assistant 16 33 4 4 9 (a) principal(s) make decisions that are in the best interests 66 14% 24% 50% 6% 6% of all students. The principal and assistant 18 34 3 3 8 principal(s) clearly 66 (b) communicate the school's goals for the upcoming school 27% 52% 12% 5% 5% year. The principal and assistant 21 31 1 1 12 (c) principal(s) are visible on 66 campus throughout the 32% 47% 2% 2% 18% school day. 25 33 0 1 7 The principal and assistant (d) principal(s) are visible at 66 school events. 38% 50% 0% 2% 11%





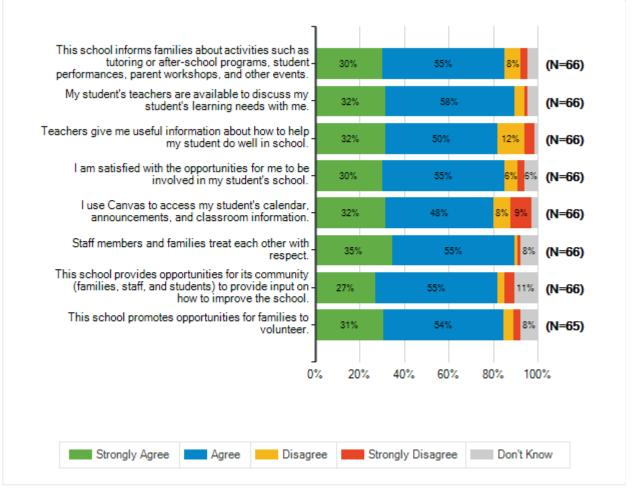
your experiences this school year.





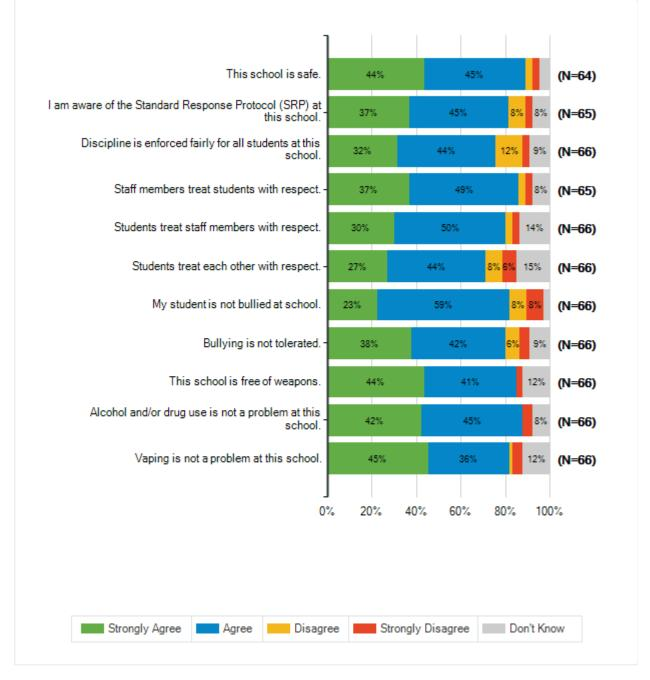
How strongly do you agree or disagree with each of the following statements? Strongly Strongly Total Don't Know Agree Disagree Agree Disagree Responses This school informs families about activities such as 20 36 5 2 3 (a) tutoring or after-school programs, student 66 30% 55% 8% 3% 5% performances, parent workshops, and other events. My student's teachers are 21 38 3 1 3 (b) available to discuss my 66 student's learning needs with 32% 58% 5% 2% 5% me. 33 8 3 1 21 Teachers give me useful (c) information about how to help 66 my student do well in school. 32% 50% 12% 5% 2% I am satisfied with the 4 2 4 20 36 (d) opportunities for me to be 66 involved in my student's 30% 55% 6% 3% 6% school. I use Canvas to access my 21 5 2 (e) student's calendar, 32 6 66 announcements, and 32% 48% 8% 9% 3% classroom information. 1 1 5 23 36 Staff members and families (f) 66 treat each other with respect. 35% 55% 2% 2% 8% This school provides 2 7 18 36 3 opportunities for its (g) community (families, staff, 66 and students) to provide input 27% 55% 3% 5% 11% on how to improve the school. 20 35 3 2 5 This school promotes (h) opportunities for families to 65 volunteer. 8% 5% 3% 31% 54%

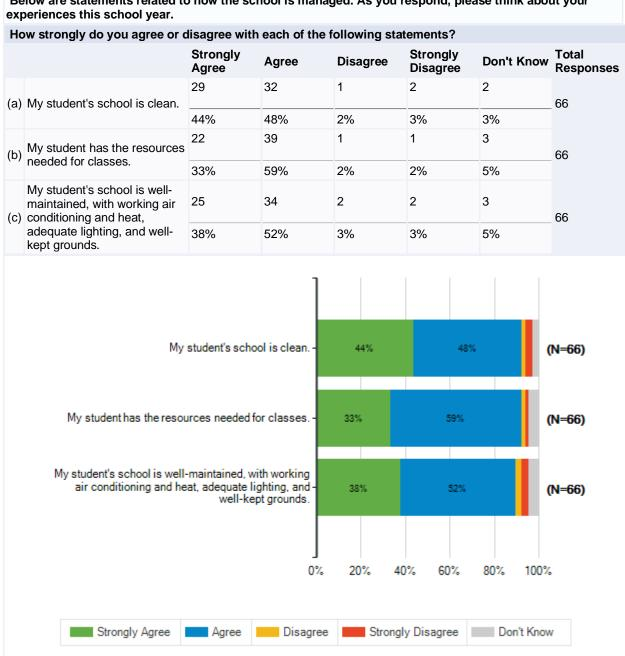
Below are statements about the relationship between you and your student's school. As you respond, please think about your experiences this school year.



Below are statements related to safety and behavior. As you respond, please think about your experiences this school year.

Ho	How strongly do you agree or disagree with each of the following statements?							
		Strongly Agree	Agree	Disagree	Strongly Disagree	Don't Know	Total Responses	
(a)	This school is safe.	28	29	2	2	3	64	
()		44%	45%	3%	3%	5%		
(b)	I am aware of the Standard Response Protocol (SRP) at	24	29	5	2	5	65	
. ,	this school.	37%	45%	8%	3%	8%		
(c)	Discipline is enforced fairly for all students at this school.	21	29	8	2	6	66	
	all students at this school.	32%	44%	12%	3%	9%		
(d)	Staff members treat students with respect.	24	32	2	2	5	65	
	with respect.	37%	49%	3%	3%	8%		
(e)	Students treat staff members with respect.	20	33	2	2	9	66	
	with respect.	30%	50%	3%	3%	14%		
(f)	Students treat each other with respect.	18	29	5	4	10	66	
	Tespeci.	27%	44%	8%	6%	15%		
(g)	My student is not bullied at school.	15	39	5	5	2	66	
	SCHOOL	23%	59%	8%	8%	3%		
(h)	Bullying is not tolerated.	25	28	4	3	6	66	
		38%	42%	6%	5%	9%		
(i)	This school is free of weapons.	29	27	0	2	8	66	
.,	weapons.	44%	41%	0%	3%	12%		
(j)	Alcohol and/or drug use is not a problem at this school.	28	30	0	3	5	66	
	a problem at this school.	42%	45%	0%	5%	8%		
(k)	Vaping is not a problem at this school.	30	24	1	3	8	66	
. ,	this school.	45%	36%	2%	5%	12%		





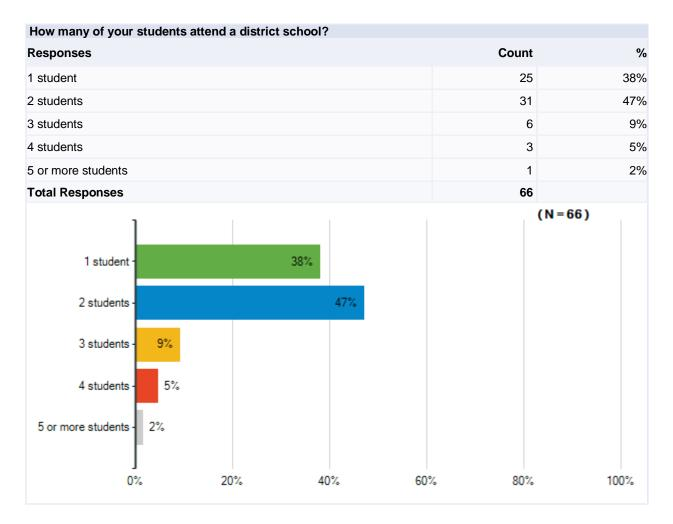
Below are statements related to how the school is managed. As you respond, please think about your

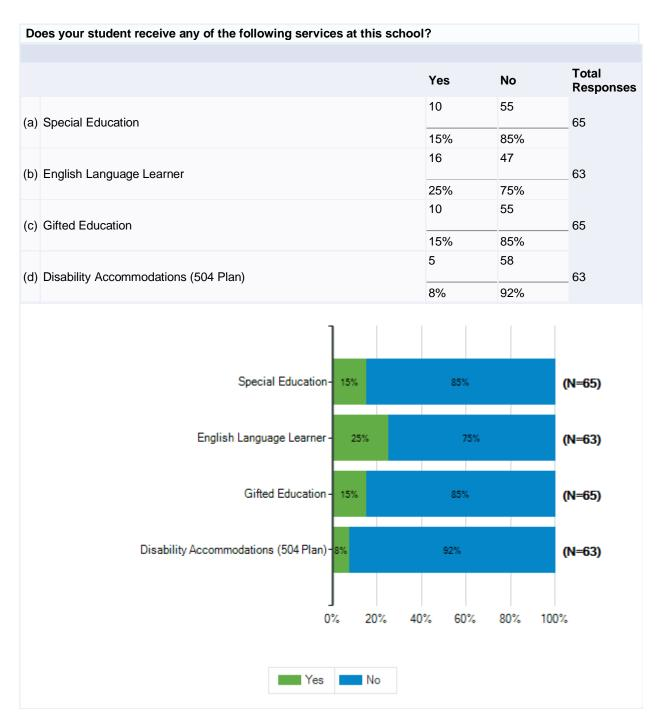
	ow strongly do you agree or o	-		ionowing st			Total
		Strongly Agree	Agree	Disagree	Strongly Disagree	Don't Know	Total Respon
(a)	School leaders and staff at my student's school are	28	32	0	2	4	66
. ,	cultures.	42%	48%	0%	3%	6%	
(b)	School leaders and staff at my student's school are welcoming to families of all	29	28	0	2	7	66
	economic backgrounds.	44%	42%	0%	3%	11%	
(c)	School leaders and staff at my student's school are welcoming to families of all	29	29	0	2	6	66
	races/ethnicities.	44%	44%	0%	3%	9%	
(d)	School leaders and staff at my student's school are welcoming to families of all	28	28	0	2	8	66
	religions.	42%	42%	0%	3%	12%	
(e)	School leaders and staff at my student's school are welcoming to families who	28	28	0	2	8	66
(-)	speak languages other than English.	42%	42%	0%	3%	12%	
	School leaders and staff a welcoming	at my studenť to families of	s school are _ fall cultures.	42%	48%	6% (N=66)
	School leaders and staff a welcoming to families of a	at my studenť II economic b	s school are ackgrounds.	44%	42%	11% (N=66)
	School leaders and staff a welcoming to famili	at my student' ies of all races	s school are s/ethnicities.	44%	44%	9% (N=66)
	School leaders and staff a welcoming	at my student' to families of	s school are all religions.	42%	42%	12%	N=66)
	School leaders and staff a welcoming to families who sp	at my student' beak language	s school are s other than - English.	42%	42%	12%	N=66)
			0%	20% 4	40% 60%	80% 100%	
	Strongly Agree	Agree	Disagre		gly Disagree	Don't Knov	

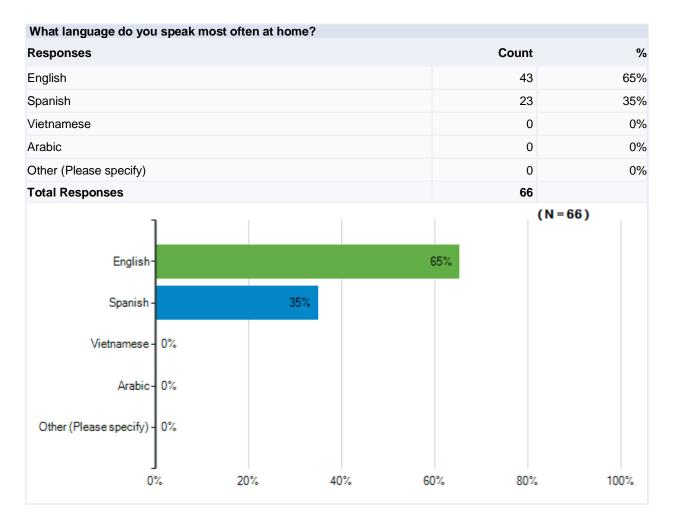
Below are statements related to the culture and climate of the school. As you respond, please think about your experiences this school year.

What grade is your student	enrolled in at thi	is school? (Selec	t all that apply.)		
Responses				Count	%
Pre-Kindergarten				1	2%
Kindergarten				17	26%
Grade 1				18	27%
Grade 2				16	24%
Grade 3				16	24%
Grade 4				15	23%
Grade 5				7	11%
Grade 6				1	2%
Grade 7				0	0%
Grade 8				1	2%
Grade 9				0	0%
Grade 10				0	
					0%
Grade 11				0	0%
Grade 12				0	0%
Total Unique Responses				66	
Total Responses				92	
Pre-Kindergarten - 2% Kindergarten - 2% Grade 1	26% 27% 24% 24% 23%			(N = 60	>)
] 0%	20%	40%	60%	80%	100%
U /o	20%	+U /o	00%	00%	100 %

Note: Multiple answers per participant possible. Percentages added may exceed 100 since a participant may select more than one answer for this question.







What are the best ways for the s	chool to comr	nunicate with	n you about	your student's ed	ucation?	
Responses	Responses					%
Mail				ç		14%
Email	49)	74%			
Telephone				53	}	80%
Website	2		6%			
Notices brought home by student	21		32%			
In-person meetings	20	1	30%			
Other (Please specify)	1		2%			
Total Unique Responses				66	;	
Total Responses				157	,	
Mail -	14%				(N=66)	
Email -				74%		
Telephone -				80%		
Website -	6%					
Notices brought home by student-		32%				

0%20%40%60%80%100%Note: Multiple answers per participant possible. Percentages added may exceed 100 since a participant may select more than one answer for this question.

In-person meetings

2%

Other (Please specify)

How did you learn about this survey?		
Responses	Count	%
Email	37	56%
District All-Call system (Skylert)	3	5%
District website	3	5%
Facebook	2	3%
Twitter	0	0%
Notice brought home by student	3	5%
From another parent	1	2%
From a District employee	9	14%
Local news media (TV, radio, newspaper, website)	0	0%
Other	8	12%
Total Responses	66	
1	(N =	66)
Email -	56%	
District All-Call system (Skylert) - 5%		
District website-5%		
Facebook-3%		
Twitter- 0%		
Notice brought home by student-5%		
From another parent - 2%		
From a District employee - 14%		
Local news media (TV, radio, newspaper, website) - 0%		
Other - 12%		
0% 20%	40% 60% 80%	100%