

# 23-24 Parent School Climate Survey


Survey Results

**George Ranch High School** 

Lamar Consolidated ISD February 12 - March 4, 2024







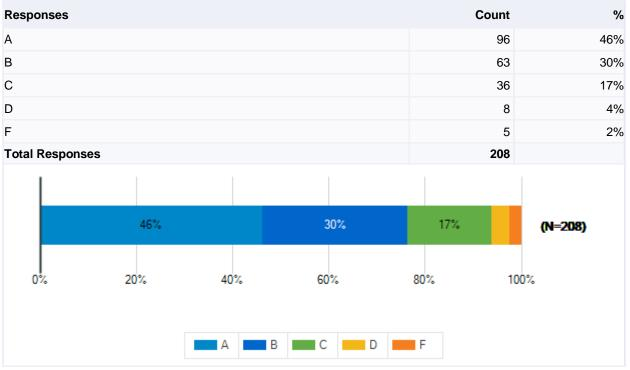
Please select your student's school. If you have students attending more than one school in the District, please click on the link at the end of the survey to retake the survey for another school.

Responses	Count	%
Adolphus Elementary	0	0%
Alternative Learning Center	0	0%
Arredondo Elementary	0	0%
Austin Elementary	0	0%
Beasley Elementary	0	0%
Bentley Elementary	0	0%
Bowie Elementary	0	0%
Briscoe Junior High	0	0%
Campbell Elementary	0	0%
Carter Elementary	0	0%
Culver Elementary	0	0%
Dickinson Elementary	0	0%
Foster High School	0	0%
Frost Elementary	0	0%
Fulshear High School	0	0%
George Junior High	0	0%
George Ranch High School	208	100%
Gray Elementary	0	0%
Hubenak Elementary	0	0%
Huggins Elementary	0	0%
Hutchison Elementary	0	0%
Jackson Elementary	0	0%
Lamar Consolidated High School	0	0%
Lamar Junior High	0	0%
Leaman Junior High	0	0%
Lindsey Elementary	0	0%
Long Elementary	0	0%
McNeill Elementary	0	0%
Morgan Elementary	0	0%
Meyer Elementary	0	0%
Navarro Middle School	0	0%
Phelan Elementary	0	0%
Pink Elementary	0	0%
Randle High School	0	0%
Ray Elementary	0	0%
Reading Junior High	0	0%
Roberts Middle School	0	0%
Ryon Middle School	0	0%
Seguin ECC	0	0%

©2024 K12 Insight, LLC.

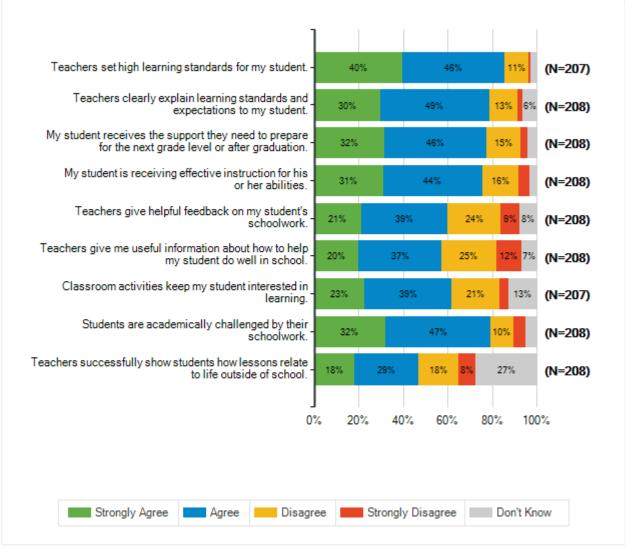
Smith Elementary	0	0%
Smith Elementary	0	0%
Tamarron Elementary	0	0%
Terry High School	0	0%
Thomas Elementary	0	0%
Travis Elementary	0	0%
Velasquez Elementary	0	0%
Wertheimer Middle School	0	0%
Wessendorff Middle School	0	0%
Williams Elementary	0	0%
Wright Junior High	0	0%
1621 Place	0	0%
Total Responses	208	

Students receive grades of A, B, C, D or F to report the quality of their work. What grade would you give the overall quality of the education at your student's school? On this scale, A represents outstanding, C is average and F is failing.



Below are statements about the quality of education your student receives at this school. As you respond, please think about your experiences this school year.

Ho	ow strongly do you agree or d	lisagree with	each of the	following sta	tements?		
		Strongly Agree	Agree	Disagree	Strongly Disagree	Don't Know	Total Responses
(a)	Teachers set high learning standards for my student.	82	95	22	2	6	207
	standards for my student.	40%	46%	11%	1%	3%	
(b)	Teachers clearly explain learning standards and	62	102	26	5	13	208
	expectations to my student.	30%	49%	13%	2%	6%	
(c)	My student receives the support they need to prepare	66	95	32	6	9	208
. ,	for the next grade level or after graduation.	32%	46%	15%	3%	4%	
(d)	My student is receiving effective instruction for his or	65	92	34	10	7	208
. ,	her abilities.	31%	44%	16%	5%	3%	
(e)	Teachers give helpful feedback on my student's	44	81	49	18	16	208
	schoolwork.	21%	39%	24%	9%	8%	
(f)	Teachers give me useful information about how to help	42	77	51	24	14	208
	my student do well in school.	20%	37%	25%	12%	7%	
(g)	Classroom activities keep my student interested in learning.	47	81	44	9	26	207
	student interested in leanning.	23%	39%	21%	4%	13%	
(h)	Students are academically challenged by their	67	98	21	11	11	208
	schoolwork.	32%	47%	10%	5%	5%	
(i)	Teachers successfully show students how lessons relate	38	60	37	16	57	208
	to life outside of school.	18%	29%	18%	8%	27%	



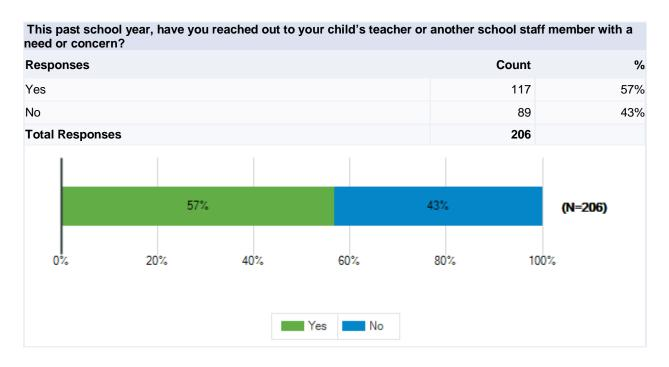
		Strongly Agree	Agree	Disagree	Strongly Disagree	Don't Know	Total Response
a)	There is a teacher, counselor, or other staff member to whom my student can go to	73	103	16	7	9	208
	for help with a school problem.	35%	50%	8%	3%	4%	-
b)	There is a teacher, counselor, or other staff member to whom my student can go to	61	87	20	12	28	208
for help with a personal problem.	29%	42%	10%	6%	13%		
c)	My student's teacher(s)	62	88	23	8	27	208
'	genuinely care(s) about them.	30%	42%	11%	4%	13%	-
	There is a teacher, counsel to whom my student can go		ith a school -	35%	50%	8%	N=208)
	There is a teacher, counsel	lor, or other s	taff member				
	to whom my student can go There is a teacher, counsel	o to for help w	vith a school - problem. staff member	35%	50%	8%	N=208)
	to whom my student can go	o to for help w	vith a school - problem. staff member	35% 29%	50% 42%		N=208) N=208)
	to whom my student can go There is a teacher, counsel	o to for help w lor, or other s o for help wit	vith a school - problem. taff member h a personal - problem.			10% 6% 13%	
	to whom my student can go There is a teacher, counsel to whom my student can go to	o to for help w lor, or other s o for help wit	vith a school - problem. taff member h a personal - problem.	29%	42%	10% 6% 13%	N=208)
	to whom my student can go There is a teacher, counsel to whom my student can go to	o to for help w lor, or other s o for help wit	vith a school - problem. taff member h a personal - problem.	29% 30%	42%	10% 6% 13%	N=208) N=208)

Below are statements about the support students receive at school. As you respond, please think about your experiences this school year.

How strongly do you agree or disagree with each of the following statements? Strongly Strongly Total Don't Know Agree Disagree Agree Disagree Responses 7 51 85 43 21 My student receives support (a) that addresses his or her 207 individual needs. 25% 41% 21% 3% 10% 106 27 8 16 51 My student's teacher(s) is/are available when needed. (b) 208 25% 51% 13% 4% 8% My student is able to 75 90 31 9 3 (c) complete all of his/her assignments in a timely 208 43% 15% 4% 36% 1% manner. My student receives support that addresses his or her 25% 41% 21% 10% (N=207) individual needs. My student's teacher(s) is/are available when needed. 25% 51% 13% 8% (N=208) My student is able to complete all of his/her 36% 43% 15% (N=208) assignments in a timely manner. 0% 20% 40% 60% 80% 100% Strongly Agree Disagree Strongly Disagree Don't Know Agree

How strongly do you agree or disagree with each of the following statements? Strongly Strongly Total Don't Know Agree Disagree Agree Disagree Responses 55 93 42 15 3 Teachers keep me informed (a) of my child's academic 208 progress. 26% 45% 20% 7% 1% 4 35 91 19 Teachers keep me informed if 58 (b) there are any behavioral 207 concerns with my child. 28% 44% 9% 2% 17% 97 41 9 16 44 Teachers maintain open two-way communication with me. 207 (c) 21% 47% 20% 4% 8% 35 80 58 24 11 Families regularly receive (d) information and materials to 208 help their children at home. 17% 38% 28% 12% 5% Families can easily contact 105 19 14 6 64 teachers and/or school staff (e) members for information and 208 questions about their 31% 50% 9% 7% 3% children. Teachers keep me informed of my child's academic 26% 45% 20% (N=208) progress. Teachers keep me informed if there are any behavioral 28% 44% (N=207) 9% 17% concerns with my child. Teachers maintain open two-way communication with me. -21% 47% 209 8% (N=207) Families regularly receive information and materials 17% 38% 28% (N=208) to help their children at home. Families can easily contact teachers and/or school staff members for information and questions about -31% 50% (N=208) their children. 0% 20% 40% 60% 80% 100% Strongly Agree Agree Disagree Strongly Disagree Don't Know

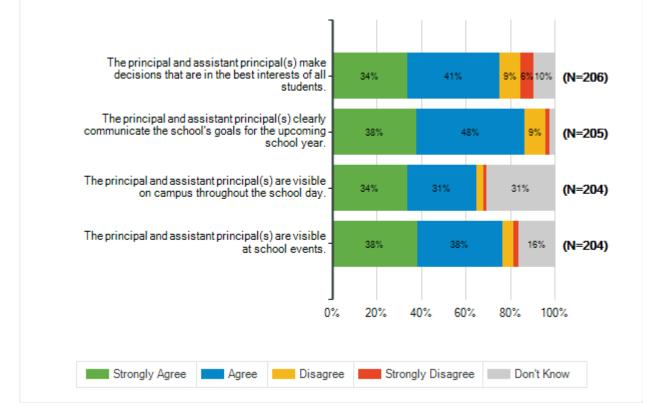
Below are statements about interactions with teachers/school staff at your child's school. As you respond, please think about your experiences this school year.

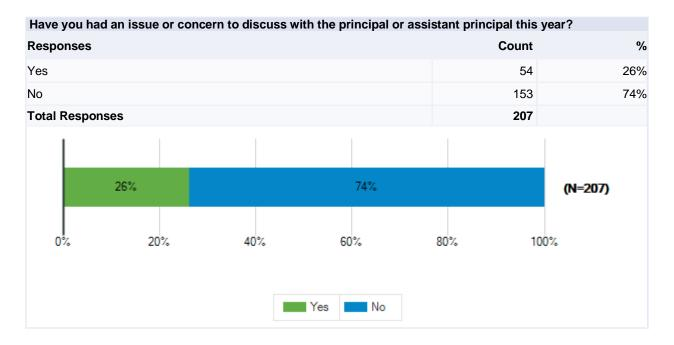


	w strongly do you agree or	disagree wit	the followi	ng statement	57		
		Strongly Agree	Agree	Disagree	Strongly Disagree	Don't Know	Total Respons
a)	he or she was available to talk to you.	34	51	17	11	4	117
	taik to you.	29%	44%	15%	9%	3%	=
b)	he or she was courteous and listened to your	35	57	13	10	1	116
	concerns.	30%	49%	11%	9%	1%	
c)	he or she responded to your concerns in a	37	56	9	14	1	117
	professional manner.	32%	48%	8%	12%	1%	
d)	he or she resolved your concerns.	30	41	24	19	3	117
	concerna.	26%	35%	21%	16%	3%	
			o talk to you	29%	44%	15% 9% (	(N=117)
	ha ar aha waa aawr	and list		23%	44%	15% 9% (	N=117)
	he or she was court	eous and liste		30%	44% 49%		(N=117) (N=116)
	he or she was court he or she respon	ded to your c	ened to your concerns.			11% 9% (	
	he or she respon	ded to your c	ened to your concerns. oncerns in a mal manner.	30%	49% 48%	11% 9% ( 8% 12% (	(N=116)
	he or she respon	ded to your c professio	ened to your concerns. oncerns in a mal manner.	30% 32%	49% 48%	11% 9% ( 8% 12% (	(N=116) (N=117)
	he or she respon	ded to your c professio	ened to your concerns. oncerns in a mal manner.	30% 32% 26%	49% 48%	11% 9% ( 8% 12% (	(N=116) (N=117) (N=117)
	he or she respon	ded to your c professio	ened to your concerns. oncerns in a onal manner. ur concerns	30% 32% 26%	49% 48% 35% 2	11% 9% ( 8% 12% ( 1% 16% (	(N=116) (N=117) (N=117)

Below are statements related to the principal and assistant principals. As you respond, please think about your experiences this school year.

Hc	ow strongly do you agree or d	lisagree with	each of the f	ollowing stat	tements?		
		Strongly Agree	Agree	Disagree	Strongly Disagree	Don't Know	Total Responses
(a)	The principal and assistant principal(s) make decisions that are in the best interests	70	85	19	12	20	206
( )	of all students.	34%	41%	9%	6%	10%	
(b)	The principal and assistant principal(s) clearly communicate the school's	78	99	19	4	5	205
	goals for the upcoming school year.	38%	48%	9%	2%	2%	
(c)	The principal and assistant principal(s) are visible on	69	63	7	2	63	204
	campus throughout the school day.	34%	31%	3%	1%	31%	
(d)	The principal and assistant (d) principal(s) are visible at	78	78	10	5	33	204
	school events.	38%	38%	5%	2%	16%	

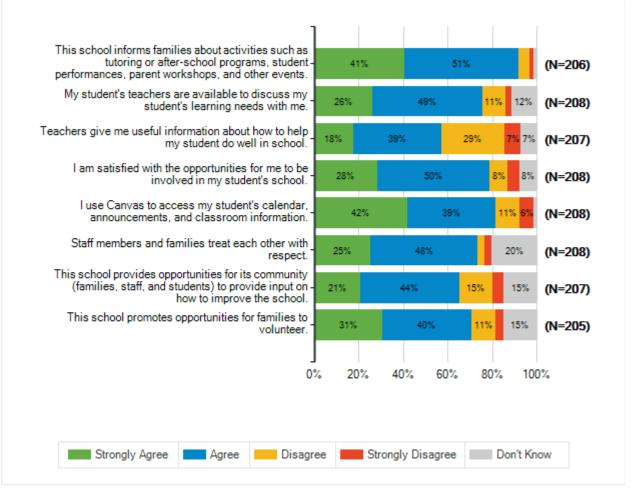




		Strongly Agree	Agree	Disagree	Strongly Disagree	Don't Know	Total Response
(د) ا	he or she was available to talk to you.	14	22	8	8	2	54
u)	talk to you.	26%	41%	15%	15%	4%	_ 0+
b)	he or she was courteous and listened to your	18	20	7	7	2	54
	concerns.	33%	37%	13%	13%	4%	
c)	he or she responded to your concerns in a	16	20	9	8	1	_ 54
	professional manner.	30%	37%	17%	15%	2%	
(d)	he or she resolved your concerns.	11	13	14	14	2	54
		20%	24%	26%	26%	4%	
						15% 15% (	(N=54)
	he or she was court	teous and liste	ened to your concerns.	33%	37%		(N=54) (N=54)
	he or she was court he or she respon	ded to your c	concerns.	33% 30%	37% 37%	13% 13% (	
	he or she respon	ded to your c	concerns. oncerns in a onal manner.		37%	13% 13% ( 17% 15% (	(N=54)

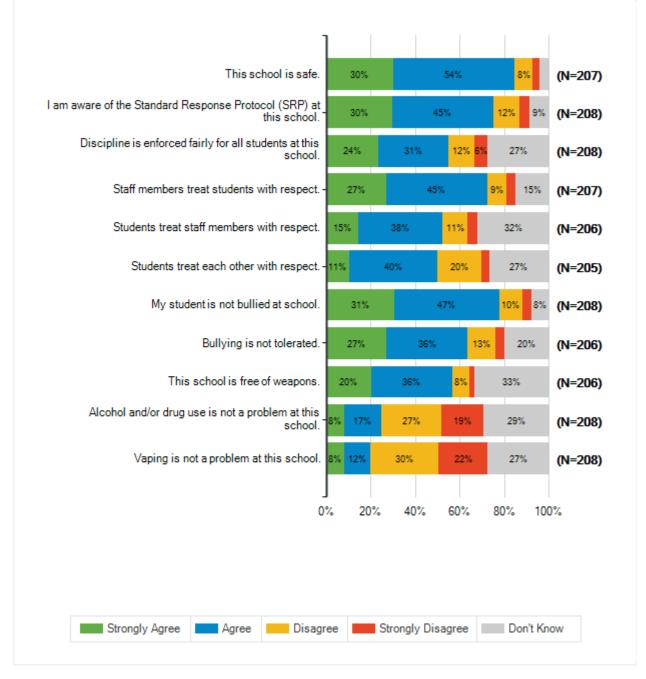
How strongly do you agree or disagree with each of the following statements? Strongly Strongly Total Agree Disagree Don't Know Agree Disagree Responses This school informs families about activities such as 84 105 10 4 3 (a) tutoring or after-school programs, student 206 41% 51% 5% 2% 1% performances, parent workshops, and other events. My student's teachers are 55 102 22 5 24 (b) available to discuss my 208 student's learning needs with 26% 11% 49% 2% 12% me. 81 59 15 37 15 Teachers give me useful (c) information about how to help 207 my student do well in school. 18% 39% 29% 7% 7% I am satisfied with the 59 105 17 11 16 (d) opportunities for me to be 208 involved in my student's 28% 50% 8% 5% 8% school. I use Canvas to access my 87 3 (e) student's calendar, 82 23 13 208 announcements, and 42% 39% 11% 6% 1% classroom information. 7 6 42 53 100 Staff members and families (f) 208 treat each other with respect. 25% 48% 3% 3% 20% This school provides 92 43 31 10 31 opportunities for its (g) community (families, staff, 207 and students) to provide input 21% 44% 15% 5% 15% on how to improve the school. 63 82 22 7 31 This school promotes (h) opportunities for families to 205 volunteer. 11% 31% 40% 3% 15%

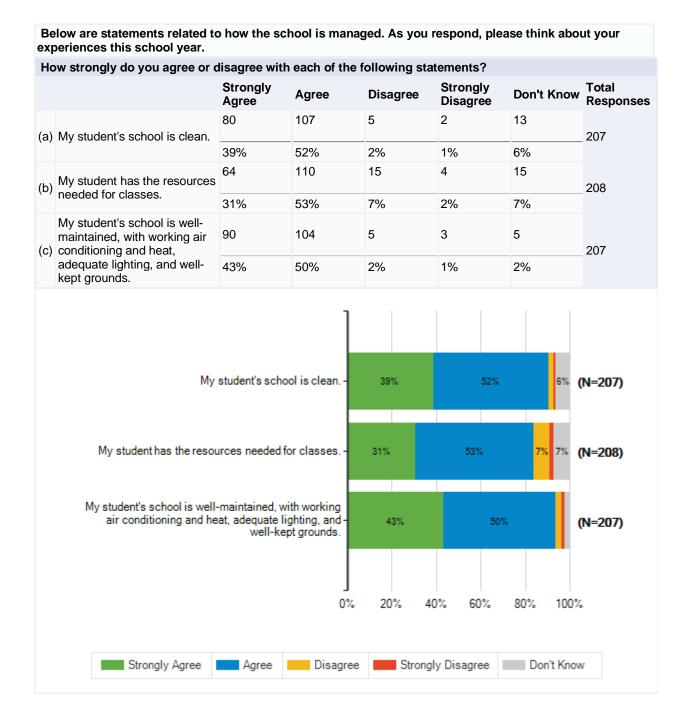
Below are statements about the relationship between you and your student's school. As you respond, please think about your experiences this school year.



Below are statements related to safety and behavior. As you respond, please think about your experiences this school year.

Ho	How strongly do you agree or disagree with each of the following statements?							
		Strongly Agree	Agree	Disagree	Strongly Disagree	Don't Know	Total Responses	
(a)	This school is safe.	63	112	17	6	9	207	
. ,		30%	54%	8%	3%	4%		
(b)	I am aware of the Standard Response Protocol (SRP) at	62	94	25	9	18	208	
. ,	this school.	30%	45%	12%	4%	9%		
(c)	Discipline is enforced fairly for all students at this school.	49	65	25	12	57	208	
. ,	all students at this school.	24%	31%	12%	6%	27%		
(d)	Staff members treat students	56	94	18	8	31	207	
. ,	with respect.	27%	45%	9%	4%	15%		
(e)	Students treat staff members	30	78	23	9	66	206	
. ,	with respect.	15%	38%	11%	4%	32%		
(f)	Students treat each other with	22	81	40	7	55	205	
	respect.	11%	40%	20%	3%	27%		
(g)	My student is not bullied at school.	64	98	21	9	16	208	
	SCHOOL	31%	47%	10%	4%	8%		
(h)	Bullying is not tolerated.	56	75	26	8	41	206	
. ,		27%	36%	13%	4%	20%		
(i)	This school is free of	42	75	16	4	69	206	
()	weapons.	20%	36%	8%	2%	33%		
(j)	Alcohol and/or drug use is not	17	35	56	39	61	208	
	a problem at this school.	8%	17%	27%	19%	29%		
(k)	Vaping is not a problem at this school.	bing is not a problem at 17 25 63	63	46	57	208		
	this school.	8%	12%	30%	22%	27%		



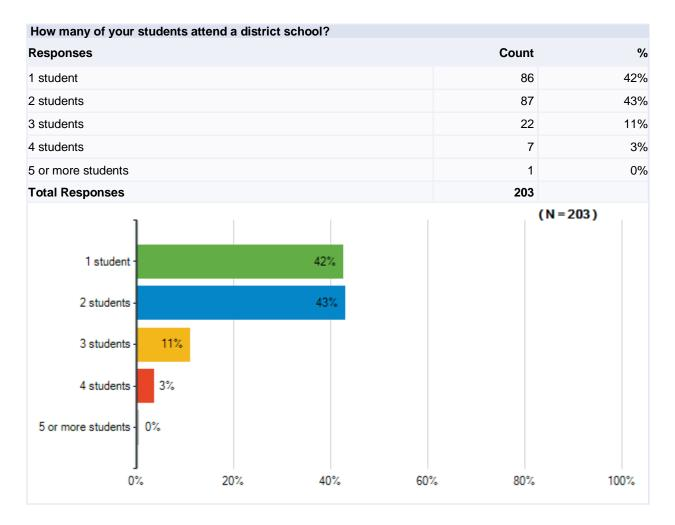


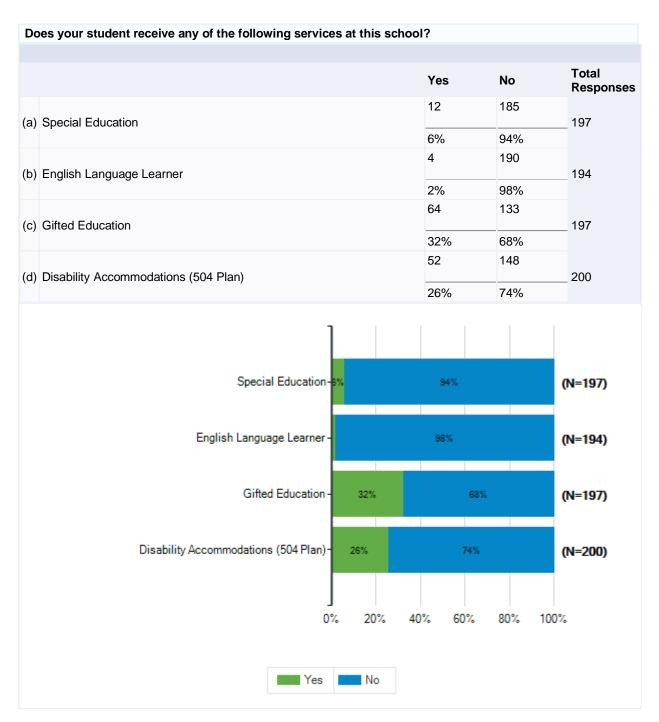
		Strongly Agree	Agree	Disagree	Strongly Disagree	Don't Know	, Total Response	
a)	School leaders and staff at my student's school are	81	80	8	4	35	208	
ĺ	welcoming to families of all cultures.	39%	38%	4%	2%	17%		
b)	School leaders and staff at my student's school are welcoming to families of all	78	75	9	4	42	208	
	economic backgrounds.	38%	36%	4%	2%	20%		
c)	School leaders and staff at my student's school are welcoming to families of all	77	85	7	4	35	208	
	races/ethnicities.	37%	41%	3%	2%	17%		
d)	School leaders and staff at my student's school are welcoming to families of all	76	81	5	4	41	207	
	religions.	37%	39%	2%	2%	20%		
e)	School leaders and staff at my student's school are welcoming to families who	69	75	2	4	58	208	
,	speak languages other than English.	33%	36%	1%	2%	28%		
	School leaders and staff a welcoming	at my student's to families of	s school are					
			all cultures.	39%	38%	17%	(N=208)	
	School leaders and staff a welcoming to families of a	at my student's	s school are	39% 38%	38% 36%		(N=208) (N=208)	
	School leaders and staff a welcoming to families of a School leaders and staff a welcoming to famili	at my student's Il economic ba at my student's	s school are ackgrounds. s school are			20%		
	welcoming to families of a School leaders and staff a welcoming to famili School leaders and staff a	at my student's Il economic ba at my student's ies of all races	s school are ackgrounds. s school are s/ethnicities. s school are	38%	36%	20% 17%	(N=208)	
	welcoming to families of a School leaders and staff a welcoming to famili School leaders and staff a	at my student's Il economic ba at my student's ies of all races at my student's to families of a at my student's	s school are ackgrounds. s school are /ethnicities. s school are all religions.	38% 37%	36% 41%	20% 17% 20%	(N=208) (N=208)	
	welcoming to families of a School leaders and staff a welcoming to famili School leaders and staff a welcoming School leaders and staff a	at my student's Il economic ba at my student's ies of all races at my student's to families of a at my student's	s school are ackgrounds. s school are s/ethnicities. s school are all religions. s school are es other than -	38% 37% 37% 33%	36% 41% 39%	20% 17% 20%	(N=208) (N=208) (N=207) (N=208)	

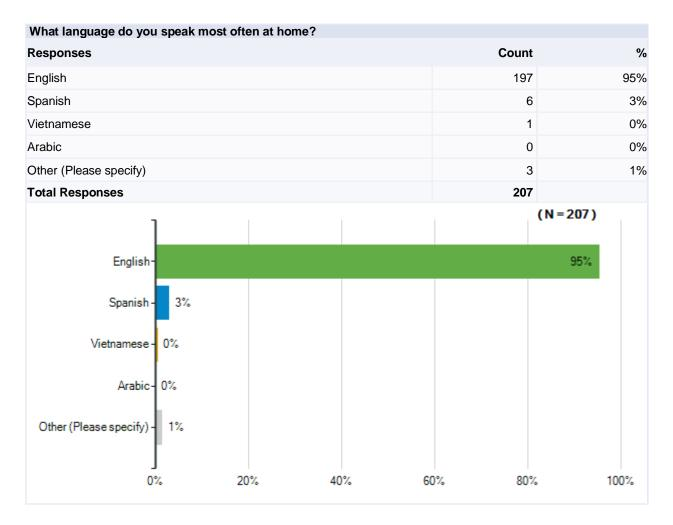
Below are statements related to the culture and climate of the school. As you respond, please think about your experiences this school year.

Responses				Count	%
Pre-Kindergarten				0	0%
					0%
Kindergarten				0	
Grade 1				0	0%
Grade 2		0	0%		
Grade 3				0	0%
Grade 4				0	0%
Grade 5				0	0%
Grade 6				1	0%
Grade 7				2	19
Grade 8				3	1%
Grade 9				66	32%
Grade 10				59	29%
Grade 11				67	33%
Grade 12				46	23%
Total Unique Responses				204	
Total Responses				244	
Pre-Kindergarten - 0% Kindergarten - 0% Grade 1 - 0% Grade 2 - 0% Grade 3 - 0% Grade 4 - 0% Grade 5 - 0% Grade 5 - 0% Grade 6 - 0% Grade 7 - 1% Grade 8 - 1% Grade 9 - Grade 10 - Grade 11 -	32° 29% 33			(N=2	04 )
Grade 12-	23%				
0%	20%	40%	60%	80%	100%

**Note:** Multiple answers per participant possible. Percentages added may exceed 100 since a participant may select more than one answer for this question.







What are the best ways for the school to communicate	with you about your student's education	n?
Responses	Count	%
Mail	28	14%
Email	203	98%
Telephone	113	55%
Website	35	17%
Notices brought home by student	42	20%
In-person meetings	57	28%
Other (Please specify)	7	3%
Total Unique Responses	207	
Total Responses	485	
Mail - 14%	( N =	207)
Email -		98%
Telephone -	55%	

**Note:** Multiple answers per participant possible. Percentages added may exceed 100 since a participant may select more than one answer for this question.

40%

60%

80%

100%

Website

Notices brought home by student-

In-person meetings

Other (Please specify)

17%

3%

0%

20%

20%

How did you learn about this survey?		
Responses	Count	%
Email	201	97%
District All-Call system (Skylert)	0	0%
District website	0	0%
Facebook	1	0%
Twitter	0	0%
Notice brought home by student	3	1%
From another parent	1	0%
From a District employee	1	0%
Local news media (TV, radio, newspaper, website)	0	0%
Other	1	0%
Total Responses	208	

-				(N	= 208 )
Email -					97%
District All-Call system (Skylert)-	0%				
District website-	0%				
Facebook-	0%				
Twitter-	0%				
Notice brought home by student-	1%				
From another parent-	0%				
From a District employee-	0%				
Local news media (TV, radio, newspaper, website) -	0%				
Other -	0%				
_ 01	 % 20	)% 40	)% 60	)% 80	)% 100%