

# 23-24 Student School Climate Survey


Survey Results

**Fulshear High School** 

Lamar Consolidated ISD February 12 - March 4, 2024





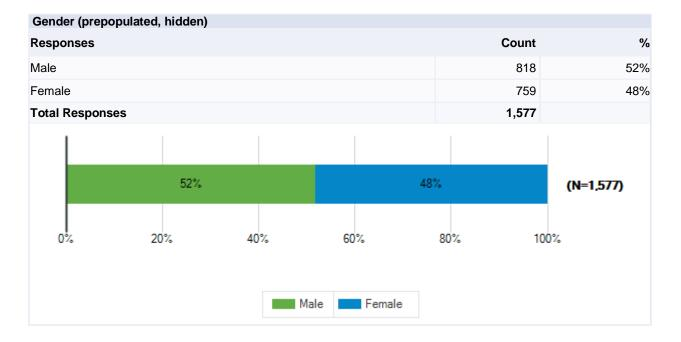


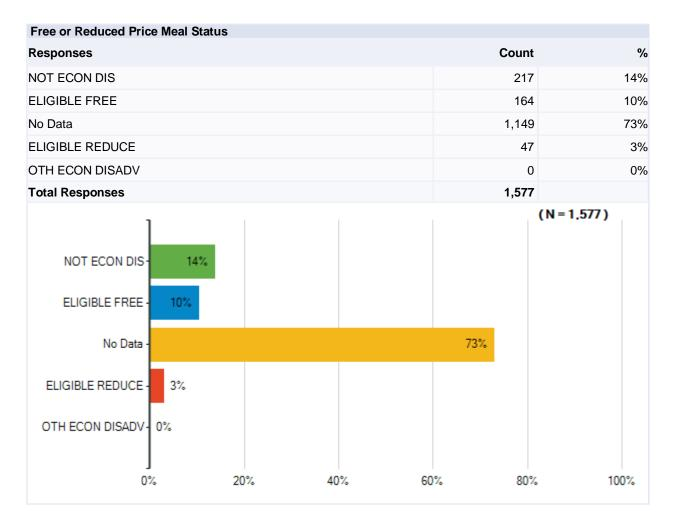
School Name		
Responses	Count	%
Adolphus Elementary	0	0%
Alternative Learning Center	0	0%
Arredondo Elementary	0	0%
Austin Elementary	0	0%
Beasley Elementary	0	0%
Bentley Elementary	0	0%
Bowie Elementary	0	0%
Briscoe Junior High	0	0%
Campbell Elementary	0	0%
Carter Elementary	0	0%
Culver Elementary	0	0%
Dickinson Elementary	0	0%
Foster High School	0	0%
Frost Elementary	0	0%
Fulshear High School	0	0%
George Junior High	0	0%
George Ranch High School	0	0%
Gray Elementary	1,577	100%
Hubenak Elementary	0	0%
Huggins Elementary	0	0%
Hutchison Elementary	0	0%
Jackson Elementary	0	0%
Lamar Consolidated High School	0	0%
Lamar Junior High	0	0%
Leaman Junior High	0	0%
Lindsey Elementary	0	0%
Long Elementary	0	0%
McNeill Elementary	0	0%
Morgan Elementary	0	0%
Meyer Elementary	0	0%
Navarro Middle School	0	0%
Phelan Elementary	0	0%
Pink Elementary	0	0%
Randle High School	0	0%
Ray Elementary	0	0%
Reading Junior High	0	0%
Roberts Middle School	0	0%
Ryon Middle School	0	0%
Seguin ECC	0	0%

©2024 K12 Insight, LLC.

Smith Elementary	0	0%
Tamarron Elementary	0	0%
Terry High School	0	0%
Thomas Elementary	0	0%
Travis Elementary	0	0%
Velasquez Elementary	0	0%
Wertheimer Middle School	0	0%
Wessendorff Middle School	0	0%
Williams Elementary	0	0%
Wright Junior High	0	0%
1621 Place	0	0%
Wertheimer Middle School 2	0	0%
Williams Elementary 2	0	0%
Wright Junior High 2	0	0%
Total Responses	1,577	

	epopulated, hidden				
Responses				Count	%
5				0	0%
6				0	0%
7				0	0%
8				0	0%
9				533	34%
10				405	26%
11				408	26%
12				231	15%
Total Response	S			1,577 (N=1)	
5 - 0% 6 - 0% 7 - 0% 8 - 0%					
9 -	34	%			
10 -	26%				
11 -	26%				
12 - 1	5%				
0%	20%	40%	60%	80%	100%

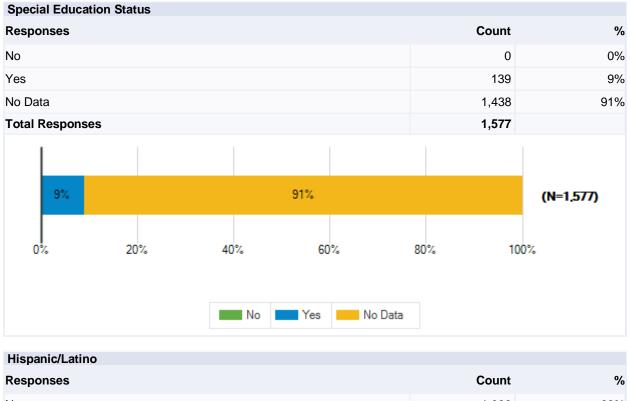


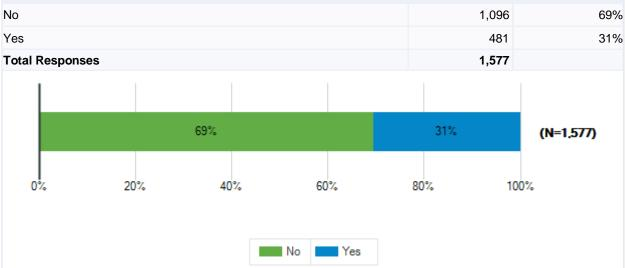


Language Spoken at Home		
Responses	Count	%
AFRIKAANS	1	0%
AKAN	0	0%
ALBANIAN, TOSK	0	0%
AMHARIC	0	0%
ARABIC	17	1%
BALINESE	0	0%
BENGALI	2	0%
BOSNIAN	0	0%
BURMESE	0	0%
CAMBODIAN	0	0%
CANTONESE	1	0%
CEBUANO	1	0%
CHAOCHOW/TEOCHIU	1	0%
CHINESE	0	0%
CROATIAN	0	0%
CROW	0	0%
CZECH	0	0%
DUTCH/FLEMISH	0	0%
EFIK	1	0%
ENGLISH	1,188	75%
ESKIMO	0	0%
ESTONIAN	0	0%
ETHIOPIC	0	0%
EWE	0	0%
FARSI	1	0%
FINNISH	0	0%
FRENCH	7	0%
FUKIEN/HOKKIEN	1	0%
GERMAN	0	0%
GUJARATI	3	0%
HAINANESE	0	0%
HAITIAN-CREOLE	0	0%
НАККА	0	0%
HAUSA	0	0%
HEBREW	0	0%
HINDI	2	0%
HUNGARIAN	0	0%
IBO/IGBO	9	1%

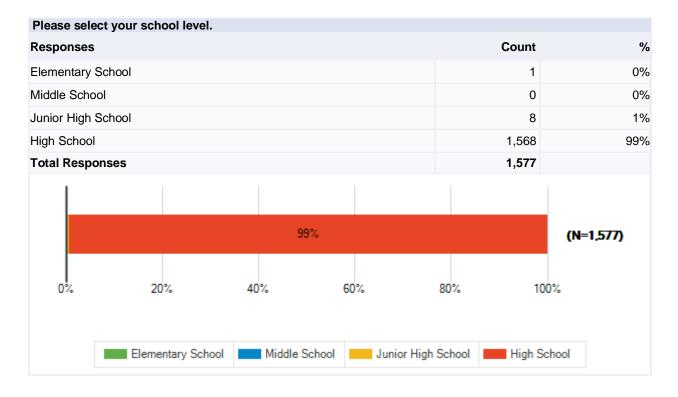
ILONGGO	0	0%
INDONESIAN	2	0%
ITALIAN	0	0%
JAPANESE	0	0%
KACHE	0	0%
KONKANI	0	0%
KOREAN	4	0%
KRIO	0	0%
KURDISH	1	0%
LAOTIAN	0	0%
LINGALA	0	0%
LITHUANIAN	0	0%
LUGANDA	1	0%
MALAY	0	0%
MALAYALAM	1	0%
MANDARIN	21	1%
MANDE	0	0%
MARATHI	1	0%
NATIVE AMERICAN LANGUAGES	0	0%
NEPALI	0	0%
NORWEGIAN	0	0%
No Data	1	0%
ORIYA	0	0%
OTHER LANGUAGES	6	0%
PANJABI	0	0%
PASHTO	0	0%
PILIPINO	9	1%
POLISH	2	0%
PORTUGUESE	7	0%
RUSSIAN	3	0%
SAMOAN	0	0%
SERBIAN	0	0%
SHANGHAI	0	0%
SHONA	0	0%
SIKKIMESE	0	0%
SINDHI	0	0%
SINHALESE	1	0%
SOMALI	0	0%
SOTHO	0	0%
SPANISH	226	14%
SWAHILI	2	0%

	5	
SWEDISH	0	0%
TAIWANESE/FORMOSAN/MIN NAN	0	0%
TAMIL	0	0%
TELUGU	2	0%
ТНАІ	1	0%
TIBETAN	0	0%
TIGRINYA	0	0%
TIWA	0	0%
TURKISH	4	0%
UKRAINIAN	0	0%
URDU	8	1%
VIETNAMESE	31	2%
YORUBA	8	1%
Total Responses	1,577	

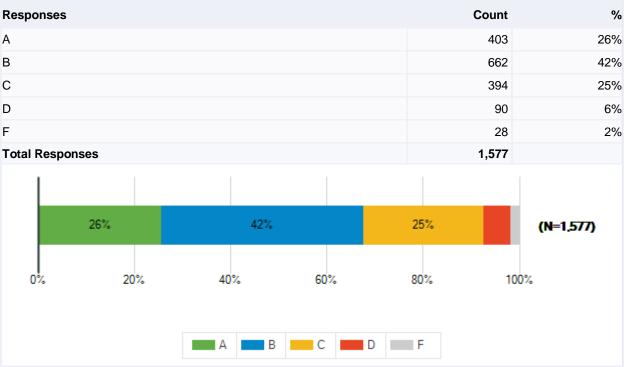




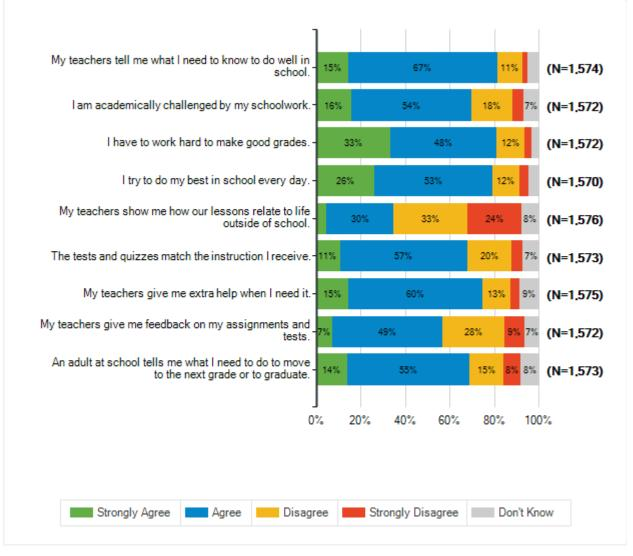
ace/Ethnicity		
esponses	Count	%
es	905	57%
0	206	13%
merican Indian or Alaskan Native	47	3%
ack or African American	406	26%
ative Hawaiian or Other Pacific Islander	13	1%
otal Responses	1,577	
Yes - No - 13% American Indian or Alaskan Native - 3% Black or African American - 26% Native Hawaiian or Other Pacific Islander - 1%	57%	N = 1.577)



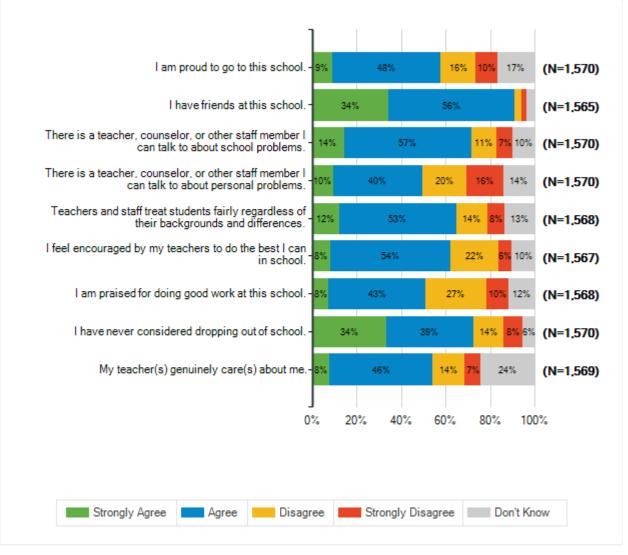
Students receive grades of A, B, C, D or F to report the quality of their work. What grade would you give the overall quality of the education at your school? On this scale, A represents outstanding, C is average and F is failing.



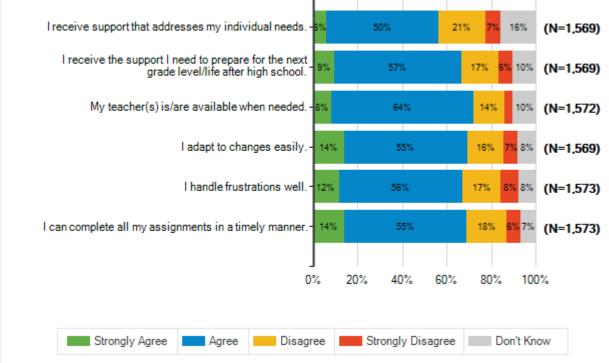
Ho	ow strongly do you agree or d	lisagree wit	h each of th	e following st	atements?		
		Strongly Agree	Agree	Disagree	Strongly Disagree	Don't Know	Total Responses
(a)	My teachers tell me what I need to know to do well in	230	1,049	180	35	80	1,574
	school.	15%	67%	11%	2%	5%	
(b)	I am academically challenged by my schoolwork.	251	846	287	81	107	1,572
	by my schoolwork.	16%	54%	18%	5%	7%	
(c)	I have to work hard to make	524	749	196	50	53	1,572
	good grades.	33%	48%	12%	3%	3%	
(d)	I try to do my best in school every day.	415	828	192	60	75	1,570
	every day.	26%	53%	12%	4%	5%	
(e)	My teachers show me how our lessons relate to life	76	475	522	383	120	1,576
	outside of school.	5%	30%	33%	24%	8%	
(f)	The tests and quizzes match the instruction I receive.	170	901	309	80	113	1,573
	the instruction receive.	11%	57%	20%	5%	7%	
(g)	My teachers give me extra help when I need it.	232	944	199	66	134	1,575
	neip when i need it.	15%	60%	13%	4%	9%	
(h)	My teachers give me feedback on my assignments	117	772	439	140	104	1,572
	and tests.	7%	49%	28%	9%	7%	
(i)	An adult at school tells me what I need to do to move to	222	860	240	124	127	1,573
	the next grade or to graduate.	14%	55%	15%	8%	8%	



Ho	ow strongly do you agree or d	lisagree witl	n each of the	following sta	tements?		
		Strongly Agree	Agree	Disagree	Strongly Disagree	Don't Know	Total Responses
(a)	I am proud to go to this school.	147	758	250	150	265	1,570
	SCHOOL	9%	48%	16%	10%	17%	
(b)	I have friends at this school.	539	883	50	37	56	1,565
		34%	56%	3%	2%	4%	
(c)	There is a teacher, counselor, or other staff member I can	226	896	180	113	155	1,570
	talk to about school problems.	14%	57%	11%	7%	10%	
(d)	There is a teacher, counselor, or other staff member I can	150	626	313	258	223	1,570
. ,	talk to about personal problems.	10%	40%	20%	16%	14%	
(e)	Teachers and staff treat students fairly regardless of	190	828	216	124	210	1,568
	their backgrounds and differences.	12%	53%	14%	8%	13%	
(f)	I feel encouraged by my teachers to do the best I can	128	844	340	91	164	1,567
	in school.	8%	54%	22%	6%	10%	
(g)	I am praised for doing good work at this school.	119	681	428	156	184	1,568
	work at this school.	8%	43%	27%	10%	12%	
(h)	I have never considered dropping out of school.	526	611	212	132	89	1,570
		34%	39%	14%	8%	6%	
(i)	My teacher(s) genuinely care(s) about me.	125	724	223	116	381	1,569
	care(s) about me.	8%	46%	14%	7%	24%	



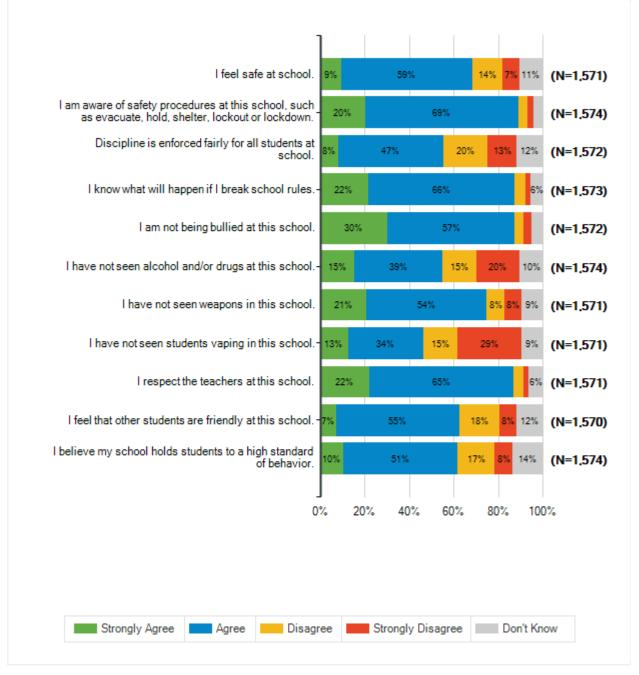
		Strongly Agree	Agree	Disagree	Strongly Disagree	Don't Know	Total Responses
(a)	I receive support that addresses my individual	94	787	337	103	248	1,569
	needs.	6%	50%	21%	7%	16%	
(b)	I receive the support I need to prepare for the next grade	148	896	260	101	164	1,569
. ,	level/life after high school.	9%	57%	17%	6%	10%	
(c)	My teacher(s) is/are available when needed.	128	1,003	218	61	162	1,572
. ,	when heeded.	8%	64%	14%	4%	10%	
(d)	I adapt to changes easily.	221	865	253	103	127	1,569
. ,		14%	55%	16%	7%	8%	
(e)	I handle frustrations well.	184	874	269	122	124	1,573
. ,		12%	56%	17%	8%	8%	
(f)	I can complete all my assignments in a timely	220	864	283	95	111	1,573
.,	manner.	14%	55%	18%	6%	7%	
			1				

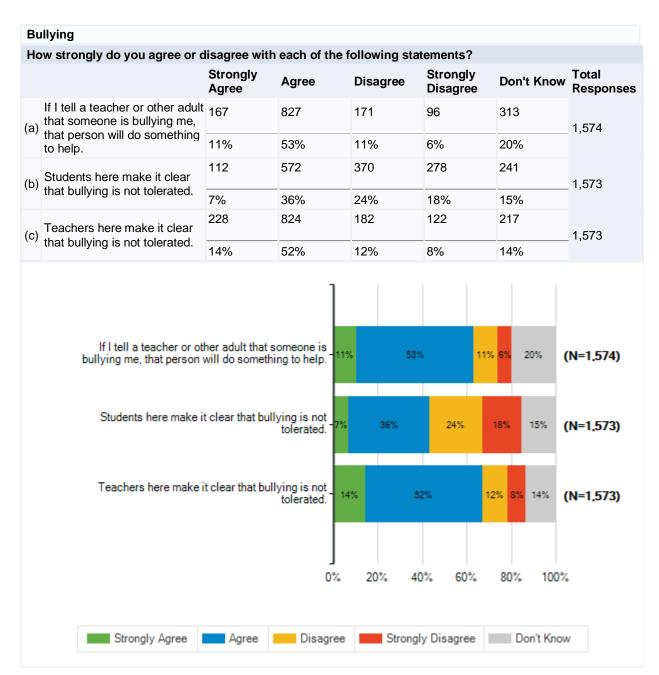


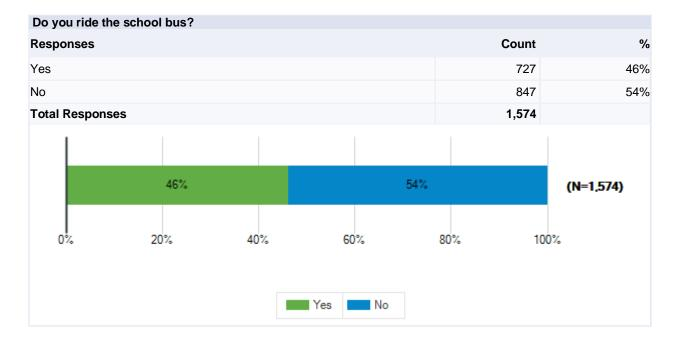
		Strongly Agree	Agree	Disagree	Strongly Disagree	Don't Know	Total Responses
(a)	A principal, teacher, guidance counselor, or college & career facilitator has given me	123	623	438	259	129	1,572
a)	advice on how to apply for scholarships.	8%	40%	28%	16%	8%	1,572
b)	A principal, teacher, guidance counselor, or college & career facilitator has given me	123	713	383	218	136	1,573
.,	advice on how to get into college or workforce development programs.	8%	45%	24%	14%	9%	1,070
c)	A principal, teacher, guidance counselor, or college & career facilitator has explored post-	122	744	356	208	142	1,572
-,	high school career and education paths with me.	8%	47%	23%	13%	9%	
	A principal, teacher, guidanc career facilitator has gi A principal, teacher, guidanc career facilitator has given into college or workforce	ven me advic apply for sc e counselor, o me advice or e developmen	e on how to -a holarships. or college & how to get -a t programs.		28%		N=1,572) N=1,573)
	A principal, teacher, guidanc career facilitator has e career and		high school - 84	% 47%	23%	13% 9% (	N=1,572)
			] 0%	20% 4	0% 60%	80% 100%	

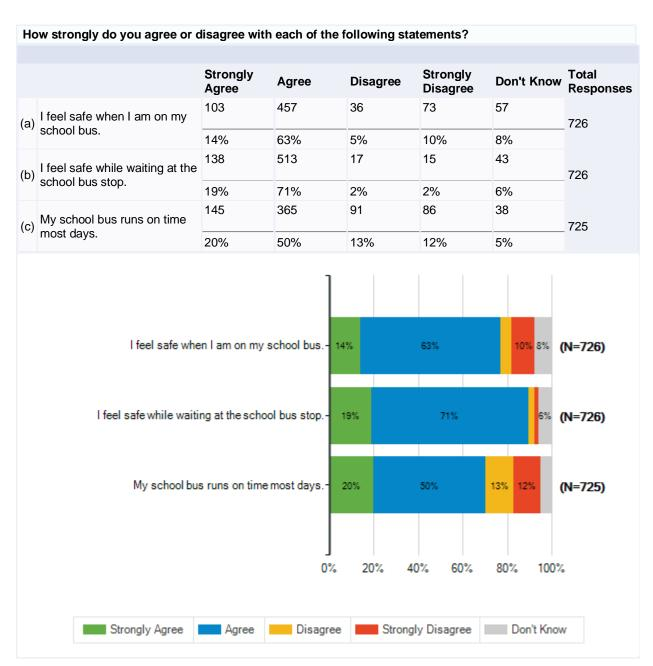
		Strongly Agree	Agree	Disagree	Strongly Disagree	Don't Know	Total Responses
(a)	My parents/guardians ask me	499	898	87	41	49	1,574
,	about my day at school.	32%	57%	6%	3%	3%	, -
(b)	My parents/guardians participate in school activities	248	759	333	116	119	1,575
. ,	with me.	16%	48%	21%	7%	8%	
(c)	My parents/guardians communicate with my	210	756	283	102	220	1,571
- /	teachers about how I am doing in school.	13%	48%	18%	6%	14%	,
(d)	My parents/guardians or other family members help	355	902	125	94	98	1,574
- /	me with my homework if I ask.	23%	57%	8%	6%	6%	. , -
e)	Staff members and families	242	966	60	43	262	1,573
ĺ	treat each other with respect.	15%	61%	4%	3%	17%	
(f)	This school provides opportunities for its community (families, staff,	149	839	180	100	305	1,573
(י)	and students) to provide input on how to improve the school environment/experience.	9%	53%	11%	6%	19%	1,070
	My parents/guardians ask me My parents/guardians partic			32%	57%		(N=1,574)
			with me.	16% 4	18%	21% 7% 8% (	N=1,575)
	My parents/guardians comm about l	unicate with n how I am doing	ny teachers g in school.	13% 48	3% 18	8% <mark>6%</mark> 14% (	N=1,571)
	My parents/guardians or other w	family membe ith my homew		23%	57%	<mark>8% 6%</mark> 6% (	(N=1,574)
	Staff members and fami	ilies treat eacl	h other with respect.	15%	61%	17% (	(N=1,573)
	This school provides oppor (families, staff, and stud how to improve the school	dents) to provi	ide input on -	9% 53	% 11'	<mark>% 6%</mark> 19% (	(N=1,573)
			L %0	20% 4	40% 60%	80% 100%	

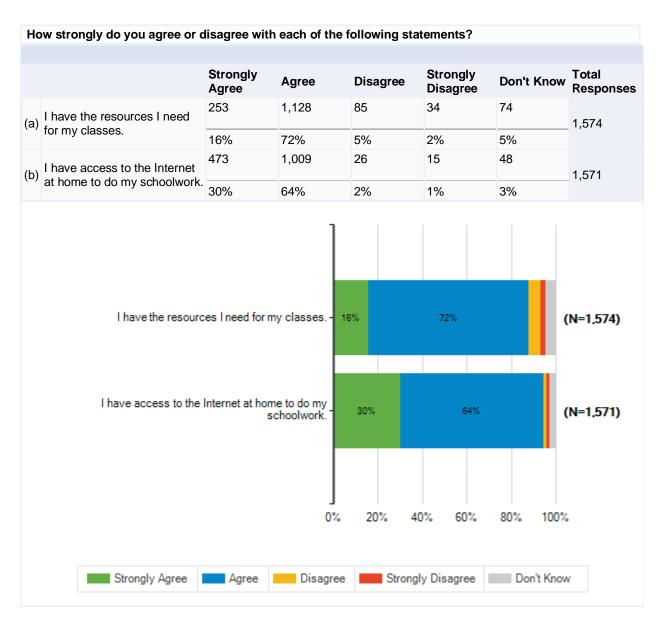
Sa	fety, Security, and Student B	ehavior					
Ho	ow strongly do you agree or d	lisagree wit	h each of th	e following st	atements?		
		Strongly Agree	Agree	Disagree	Strongly Disagree	Don't Know	Total Responses
(a) I f	I feel safe at school.	149	925	215	116	166	1,571
		9%	59%	14%	7%	11%	
(b)	I am aware of safety procedures at this school, such as evacuate, hold, shelter, lockout or lockdown.	319	1,080	66	40	69	1,574
. ,		20%	69%	4%	3%	4%	
(c)	Discipline is enforced fairly for	127	742	314	204	185	1,572
( )		8%	47%	20%	13%	12%	
(d)	l know what will happen if l break school rules.	339	1,035	77	33	89	1,573
. ,		22%	66%	5%	2%	6%	,
(e)	I am not being bullied at this school.	478	896	60	55	83	1,572
		30%	57%	4%	3%	5%	
(f)	I have not seen alcohol and/or drugs at this school.	242	620	242	308	162	1,574
		15%	39%	15%	20%	10%	
(g)	I have not seen weapons in this school.	327	850	121	124	149	1,571
		21%	54%	8%	8%	9%	
(h)	I have not seen students vaping in this school.	199	528	242	455	147	1,571
		13%	34%	15%	29%	9%	
(i)	I respect the teachers at this school.	349	1,015	72	36	99	1,571
		22%	65%	5%	2%	6%	
(j)	I feel that other students are friendly at this school.	115	866	281	123	185	1,570
		7%	55%	18%	8%	12%	
(k)	I believe my school holds students to a high standard of	163	810	263	122	216	1,574
	behavior.	10%	51%	17%	8%	14%	

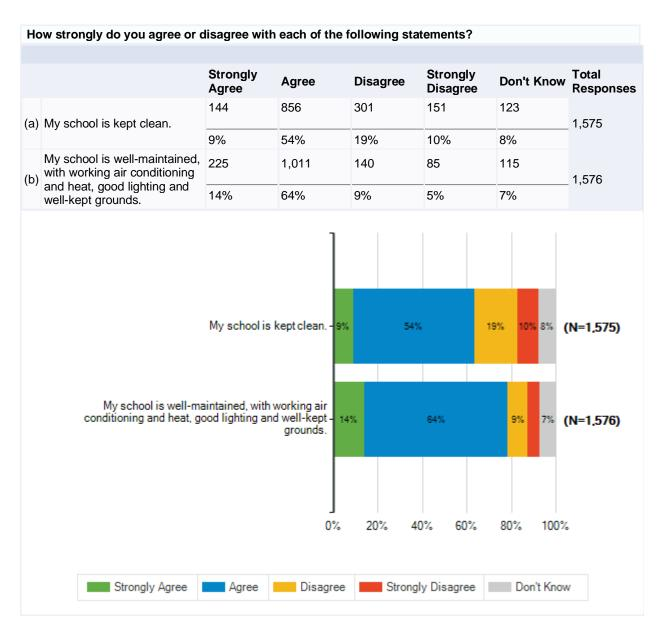




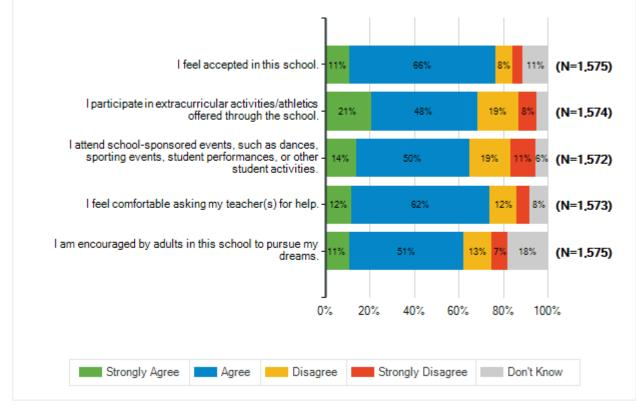








Ho	w strongly do you agree or o	lisagree with	n each of the	following sta	tements?		
		Strongly Agree	Agree	Disagree	Strongly Disagree	Don't Know	Total Responses
(a)	I feel accepted in this school.	172	1,032	119	74	178	1,575
		11%	66%	8%	5%	11%	
(b)	I participate in extracurricular activities/athletics offered through the school.	325	750	295	126	78	1,574
. ,		21%	48%	19%	8%	5%	
(c)	I attend school-sponsored events, such as dances, sporting events, student performances, or other student activities.	223	793	295	172	89	_ 1,572
.,		14%	50%	19%	11%	6%	
(d)	I feel comfortable asking my teacher(s) for help.	187	976	192	86	132	1,573
. ,		12%	62%	12%	5%	8%	
(e)	I am encouraged by adults in this school to pursue my dreams.	171	805	202	115	282	1,575
		11%	51%	13%	7%	18%	



		Strongly Agree	Agree	Disagree	Strongly Disagree	Don't Know	Total Responses
a)	School leaders and staff at my school are welcoming to families of all cultures.	215	963	69	58	270	1,575
. ,		14%	61%	4%	4%	17%	
b)	School leaders and staff at my school are welcoming to families of all economic backgrounds.	206	952	64	57	291	1,570
		13%	61%	4%	4%	19%	
c)	School leaders and staff at my school are welcoming to families of all races/ethnicities.	215	961	70	63	266	1,575
		14%	61%	4%	4%	17%	
d)	School leaders and staff at my school are welcoming to families of all religions.	221	963	55	57	277	1,573
		14%	61%	3%	4%	18%	
e)	School leaders and staff at my school are welcoming to families who speak languages other than English.	235	958	75	51	255	1,574
		15%	61%	5%	3%	16%	
	School leaders and staff at my school are welcoming to families of all cultures.			14%	61%	17%	(N=1 <mark>.</mark> 575)
School leaders and staff at my school are welcoming to families of all economic backgrounds.			13%	61%	19%	(N=1,570)	
School leaders and staff at my school are welcoming to families of all races/ethnicities. School leaders and staff at my school are welcoming to families of all religions.				14%	61%	17%	(N=1,575)
				14%	61%	18%	(N=1,573)
	School leaders and staff at my families who speak lang			15%	61%	16%	(N=1,574)
			0%	% 20% 4	40% 60%	80% 100%	6